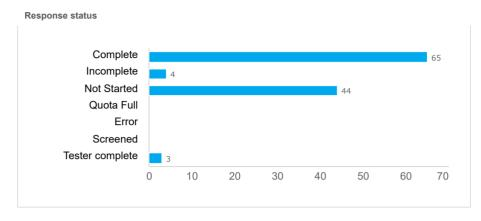
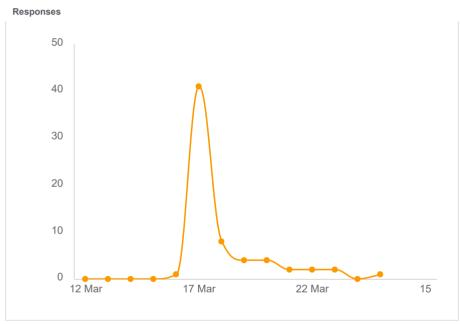


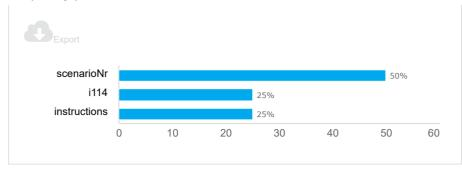
## Response rates





**Drop off statistics** 

## Drop rate by question



Top drop off question

 $\textbf{scenarionr: } \land \texttt{generateTable(getAVRatings(f('scenario').toInt()))} \land \\$ 

**50%** of respondents who dropped out of the survey stopped at this question.